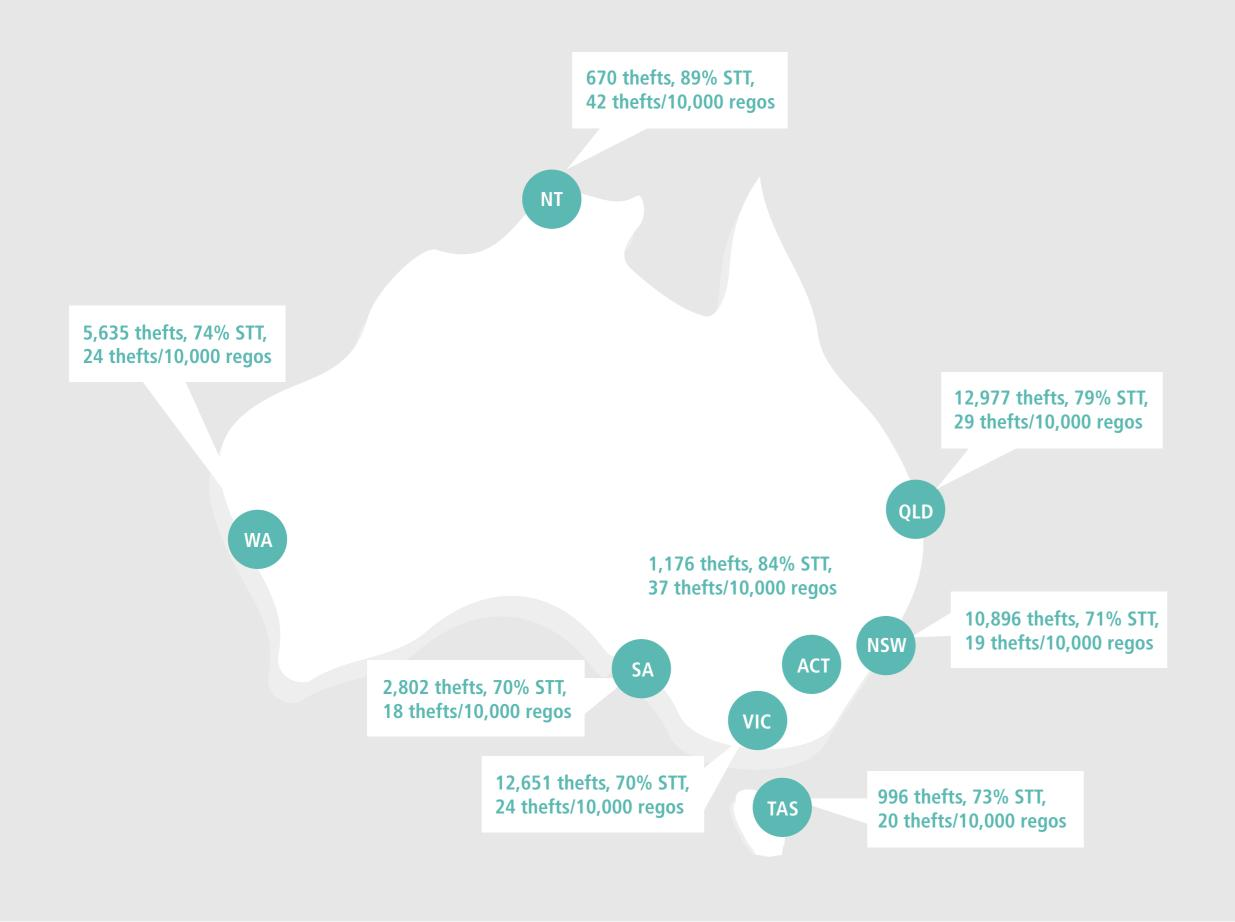
MOTOR VEHICLE THEFT IN AUSTRALIA IN 2020/21



20.5 million registered vehicles 47,803 thefts

Short Term Theft (STT) motor vehicles stolen and recovered

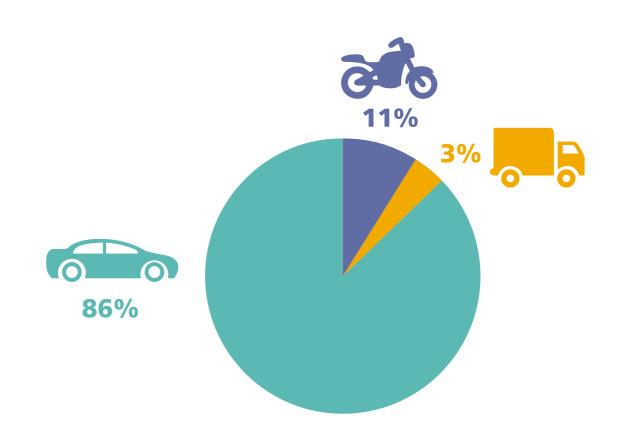
= 35,337

Profit Motivated Theft (PMT) motor vehicles stolen and not recovered

= 12,466

Short Term Thefts

74% of all thefts



The average vehicle age of a STT was **11.4** years

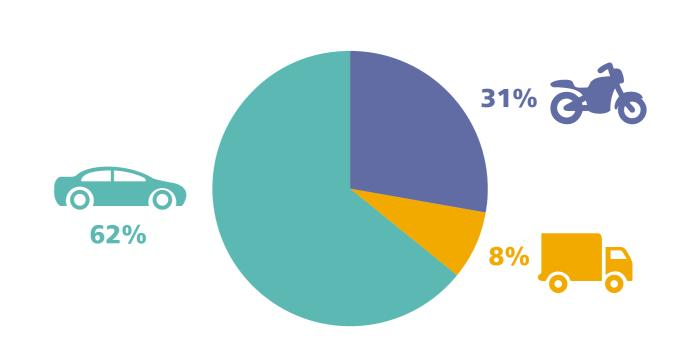
> 35% of PLCs stolen were valued at less than \$5,000



vehicles were recovered within one week

Profit Motivated Thefts

26% of all thefts




The average vehicle age of a PMT was **14.6** years

> 44% of PLCs stolen were valued at less than \$5,000

Profit motivated PLC thefts were valued at





Even though motorcycles account for only **5% of registrations** they represent 16% of all vehicle thefts.

of registrations by vehicle type		
0 0		90%
36		5%

5%

%	of thefts by vehicle type
6	
30	

